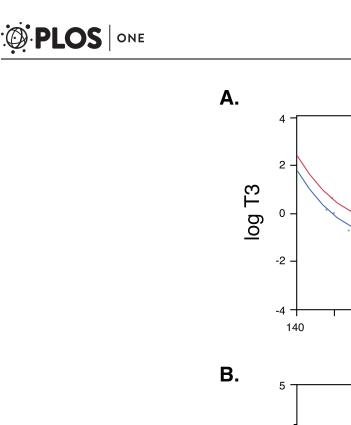
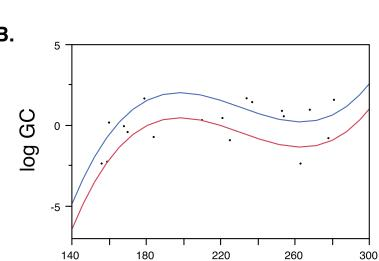
Hi T SPg -Hi T UPg -

260

300





220

180

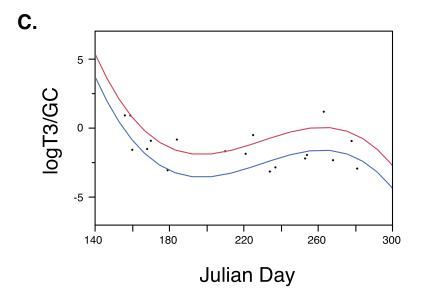


Fig 4. A) T3 and B) GC concentrations, along with (C) the T3/GC ratio, by Julian day for High T successful pregnancies (SPg) versus High T unsuccessful pregnancies (UPg).

https://doi.org/10.1371/journal.pone.0179824.g004